

ZKB MeinIndex Sustainable Energy Efficiency

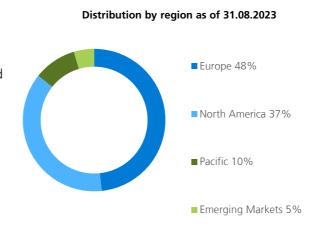
Reporting | CH Sec No. 10 687 110

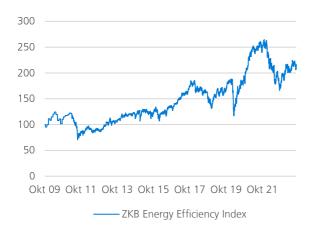
31.08.2023

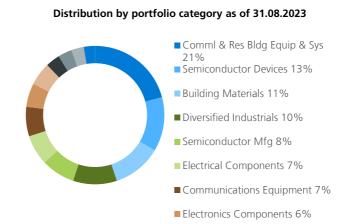
This is a Structured Product. It does not constitute a collective investment scheme within the meaning of the Swiss Federal Act on Collective Investment Schemes (CISA) and it is not subject to authorisation or supervision by FINMA. The issuer risk is borne by investors.

In brief

- About 60 % of the primary energy that we use is wasted because it is lost at some point in the transformation chain
- Major potential exists to improve efficiency in terms of buildings, industrial processes, mobility, lighting and consumer goods
- Improved energy efficiency is a low-cost way to reduce greenhouse gas emissions
- As well as being good for the environment, measures to increase energy efficiency are also financially attractive due to the cost savings obtained
- Both nationally and internationally, the need for greater energy efficiency is increasingly supported and accepted at a political level







Performance figures ZKB MeinIndex Sustainable Energy Efficiency

Absolute		Annualized
1m	-3.1%	
3mths	3.7%	
1y	15.0%	
3y 5y	20.3%	6.8%
5y	31.7%	6.3%
since launch	116.2%	8.4%

2.0%
8.2%
27.4%
-24.1%
35.1%
17.5%
21.4%
-28.2%
16.0%

Information on ZKB MeinIndex

The global effects of climate change are a major issue for politics, economics and society today. The lowest-cost, most di-rect method of reducing greenhouse gas emissions lies in sa-ving energy and eradicating energy losses. About 60 % of the primary energy that we use is wasted because it is lost somewhere in the transformation chain prior to end-use consumption. Measures in the buildings sector have a central role to play in this, because this is where the greatest potential for cost-effective reduction in CO2 emissions lies. Major efficiency potential also exists in industrial processes, mobility, lighting, as well as consumer goods. Greater energy efficiency is therefore assigned a key role in climate-change policy; but as well as being good for the environment, energy efficiency is also financially attractive due to the cost savings obtained. Investments in improved energy efficiency are usually recouped in a short space of time. Both nationally and internationally, greater energy efficiency is becoming increasingly supported and rooted at a political le-vel. For instance, under its "20-20-20 by 2020" slogan, the EU has drawn up a climate protection package designed to increase energy efficiency by 20 % by 2020, cut emissions of greenhouse gases by 20 % and raise the proportion of renewable energy sources from 8.5 % to an average of 20 %. Similar goals have been agreed by the likes of the US and China. Swiss politicians have now taken decisions on the definition of goals to increase energy efficiency. The focus is on more energy-conscious purchasing and usage on the part of consumers and businesses. This presents major growth opportunities for companies that offer solutions for greater energy efficiency.

ZKB MeinIndex Sustainability Energy Efficiency For the ZKB MeinIndex Sustainability Energy Efficiency, companies are selected from the sustainable investment universe of Zürcher Kantonalbank that contribute to energy saving or minimize the loss of energy.

Industrial products

Industrial electric motors and electric motor systems in industry and the service sector are responsible for a large share of worldwide electricity consumption. The energy efficiency of an electric motor system can generally be improved by 20 to 30 % — equivalent to an enormous, untapped potential for cost-effective energy savings and greenhouse gas reductions.

Area/process heat

Around one-quarter of Switzerland's energy consumption is due to housing: heating, cooling, hot water and lighting are the main causal factors. Important measures include: roof and wall insulation, insulation glazing, ventilation, use of environmental heat (e.g. using solar collectors, geothermal).

Consumer goods

The standby consumption of household equipment is just one example showing how energy is consumed where it is not even needed – and costs money too. Technical ways to improve efficiency in terms of household equipment (e.g. washing machines, coffee makers) include a significant lowering of energy consumption, and in particular auto-off functions that fully disconnect equipment from the power supply when it is not being used

Lighting

The era of traditional light bulbs is gradually coming to an end. Light bulbs mainly produce heat rather than light. Studies suggest lighting accounts for 20 % of the world's electricity consumption. The replacement of obsolete light bulb technology – mainly by the lightemitting diode (LED) technology that began to be used in the late 1990s – could offer scope for major efficiency improvements, and therefore potential energy savings.

Electricity and heating supply

Renewable energy and the more efficient use of conventional energy sources offer major potential for reducing environmental impact. Intelligent management of power usage can take pressure off the electricity networks ("smart grids"). This means the additional capacity required at peak times can be kept at a low level, and the corresponding emissions are not incurred.

Key data ZKB MeinIndex Sustainable Energy Efficiency

CH Sec No.	10 687 110
Bloomberg Symbol	ZKBIENRG

Open End ZKB Tracker Certificates

CH Sec No.	ISIN	Symbol	Tranche
10 716 402	CH0107164029	TREFFO	Retail

Contact

Sales Structured Products
Zürcher Kantonalbank
P.O. Box, 8010 Zürich

Phone: +41 (0)44 293 66 65 E-Mail: derivate@zkb.ch

ZKB MeinIndex Sustainable Energy Efficiency Components as of 31.08.2023

Cutty Brands Inc USD Comml & Res Bldg Equip & Sys 3.40% Ifa Laval AB SEK Diversified Industrials 3.00% pplied Materials Inc USD Semiconductor Mfg 3.89% tkore Inc USD Electrical Components 3.68% ellimo Holding AG CHF Comml & Res Bldg Equip & Sys 3.21% arrier Global Corp USD Communications Equipment 3.71% aton Corp PLC USD Diversified Industrials 4.24% anfeng Lithium Group Co Ltd HKD Specialty Chemicals 2.18% ingspan Group PLC EUR Building Materials 3.67% eleier Tobler Group AG CHF Comml & Res Bldg Equip & Sys 3.80% 3.	Underlying	Currency	Portfolio category	Weight as of 31.08.2023
If Laval AB SEK Diversified Industrials 3.00% pplied Materials Inc USD Semiconductor Mfg 3.89% tkore Inc USD Electrical Components 3.68% elime Holding AG CHF Comml & Res Bldg Equip & Sys 3.21% arrier Global Corp USD Comml & Res Bldg Equip & Sys 3.80% isso Systems Inc USD Comml & Res Bldg Equip & Sys 3.80% isso Systems Inc USD Diversified Industrials 4.24% anfeng Lithium Group Co Ltd HKD Specialty Chemicals 2.18% ingspan Group PLC BUR Semiconductor Devices 2.89% ingspan Group PLC EUR Building Materials 3.67% ingspan Group PLC EUR Building Materials 3.67% ingspan Group PLC EUR Building Materials 3.25% ingspan Group PLC EUR Building Materials 3.25% ingspan Group PLC EUR Building Materials 3.25% ingspan Group PLC EUR Building Materials 3.17% ingspan Group PLC EUR Specialty Chemicals 3.17% ingspan Group AG CHF Comml & Res Bldg Equip & Sys 3.25% ingspan Group AG CHF Comml & Res Bldg Equip & Sys 3.25% ingspan Group AG CHF Comml & Res Bldg Equip & Sys 3.15% incon Technology Inc USD Semiconductor Devices 3.64% incon Technology Inc USD Semiconductor Devices 3.12% incon Technology Inc USD Semiconductor Devices 3.12% incon Technology Inc USD Semiconductor Devices 3.14% incon Technology Inc USD Semiconductor Devices 3.14% incon Technology Inc USD Semiconductor Devices 3.14% incon Technology Inc USD Semiconductor Devices 3.12% inconductor Devices 3.14% inconductor Devices 3.14% inconductor Devices 3.12% inconductor Devices 4.36% inconductor Devices 4.36% inconductor Devices 4.36% inconductor Devices 4.36% inconductor Devices 4.36	ABB Ltd	CHF	Electrical Components	3.33%
pplied Materials Inc USD Semiconductor Mfg 3.89% tkore Inc USD Electrical Components 3.68% elimo Holding AG CHF Comml & Res Bldg Equip & Sys 3.21% arrier Global Corp USD Comml & Res Bldg Equip & Sys 3.80% isco Systems Inc USD Commla & Res Bldg Equip & Sys 3.80% isco Systems Inc USD Communications Equipment 3.71% aton Corp PLC USD Diversified Industrials 4.24% anfeng Lithium Group Co Ltd HKD Specialty Chemicals 2.18% ingspan Group PLC EUR Building Materials 3.67% ingspan Group PLC EUR Building Materials 3.67% egrand SA EUR Comml & Res Bldg Equip & Sys 3.25% leter Tobler Group AG CHF Comml & Res Bldg Equip & Sys 2.59% leters Tobler Group AG EUR Specialty Chemicals 3.17% litron Technology Inc USD Semiconductor Devices 3.64% lonolithic Power Systems Inc USD Semiconductor Devices 3.12% ible Industrier AB SEK Comml & Res Bldg Equip & Sys 1.65% IDEC CORP JPY Electronics Components 3.14% mron Corp JPY Factory Automation Equipment 2.61% wens Corning USD Building Materials 4.36% edeia Corp SA EUR Electric Transmission & Dist 2.90% cockwell Automation Inc USD Industrial Automatisation Controls 3.32% cockwell Automation Inc USD DKK Building Materials 3.23% emens AG EUR Diversified Industrials 2.92% gnify NV EUR Comml & Res Bldg Equip & Sys 2.78% EMICONDUCTOR Devices 3.297%	Acuity Brands Inc	USD	Comml & Res Bldg Equip & Sys	3.40%
tkore Inc USD Electrical Components 3.68% elimo Holding AG CHF Comml & Res Bldg Equip & Sys 3.21% arrier Global Corp USD Comml & Res Bldg Equip & Sys 3.80% isco Systems Inc USD Communications Equipment 3.71% atton Corp PLC USD Diversified Industrials 4.24% annieng Lithium Group Co Ltd HKD Specialty Chemicals 2.18% fifinen Technologies AG EUR Semiconductor Devices 2.89% ingspan Group PLC EUR Building Materials 3.67% eleier Tobler Group AG CHF Comml & Res Bldg Equip & Sys 3.25% eleier Tobler Group AG CHF Comml & Res Bldg Equip & Sys 2.59% eleier Tobler Group AG CHF Comml & Res Bldg Equip & Sys 3.17% elicron Technology Inc USD Semiconductor Devices 3.64% elonolithic Power Systems Inc USD Semiconductor Devices 3.12% elonolithic Power Systems Inc USD Semiconductor Devices 3.14% mron Corp JPY Electronics Components 3.14% mron Corp JPY Electronics Components 3.14% mron Corp JPY Factory Automation Equipment 2.61% wens Corning USD Building Materials 4.36% edeia Corp SA EUR Electric Transmission & Dist 2.90% cockwell Automation Inc USD Industrial Automatisation Controls 3.32% edeia Corp SA EUR Electric Transmission & Dist 2.90% edeia Corp SA EUR Electric Transmission & Dist 2.37% ethelider Electric SE EUR Electrical Power Equipment 3.23% ethelider Electric SE EUR Elect	Alfa Laval AB	SEK	Diversified Industrials	3.00%
elimo Holding AG CHF Comml & Res Bldg Equip & Sys 3.21% arrier Global Corp USD Comml & Res Bldg Equip & Sys 3.80% isco Systems Inc USD Communications Equipment 3.71% aton Corp PLC USD Diversified Industrials 4.24% anfeng Lithium Group Co Ltd HKD Specialty Chemicals 2.18% fineon Technologies AG EUR Semiconductor Devices 2.89% ingspan Group PLC EUR Building Materials 3.67% gegrand SA EUR Comml & Res Bldg Equip & Sys 3.25% leter Tobler Group AG CHF Comml & Res Bldg Equip & Sys 2.59% leters n SA EUR Specialty Chemicals 3.17% licron Technology Inc USD Semiconductor Devices 3.64% lonolithic Power Systems Inc USD Semiconductor Devices 3.12% ible Industrier AB SEK Comml & Res Bldg Equip & Sys 1.65% IDEC CORP JPY Electronics Components 3.14% mron Corp JPY Factory Automation Equipment 2.61% wens Corning USD Building Materials 4.36% edeia Corp SA EUR Electric Transmission & Dist 2.90% cockwell Automation Inc USD Industrial Automatisation Controls 3.32% cockwell Automation Inc USD Industrial Automatisation Controls 3.23% emens AG EUR Diversified Industrials 2.92% gmify NV EUR Semiconductor Devices 2.97% EUR Electronics Components 3.23% EUR Electrical Power Equipment 3.23% EMBICON EUR EUR ELECTRICAL POWER ELECTRICA	Applied Materials Inc	USD	Semiconductor Mfg	3.89%
arrier Global Corp USD Comml & Res Bldg Equip & Sys 3.80% isco Systems Inc USD Diversified Industrials 4.24% anfeng Lithium Group Co Ltd HKD Specialty Chemicals 2.18% fineon Technologies AG EUR Semiconductor Devices 2.89% ingspan Group PLC EUR Building Materials 3.67% egrand SA EUR Comml & Res Bldg Equip & Sys 3.25% leier Tobler Group AG CHF Comml & Res Bldg Equip & Sys 2.59% leres SA EUR Specialty Chemicals 3.17% licron Technology Inc USD Semiconductor Devices 3.12% ible Industrier AB SEK Comml & Res Bldg Equip & Sys 1.65% ible Industrier AB SEK Comml & Res Bldg Equip & Sys 1.65% ible CORP JPY Electronics Components 3.14% mron Corp JPY Factory Automation Equipment 2.61% wens Corning USD Building Materials 4.36% edeia Corp SA EUR Electric Transmission & Dist 2.90% cockwell Automation Inc USD Industrial Automatisation Controls 3.32% cockwool. AVS DKK Building Materials 3.29% emens AG EUR Diversified Industrials 2.92% gnify NV EUR Semiconductor Devices 2.97% EUR Semiconductor Devices 3.29% Electronics Components 3.23% Electric Transmission & Dist 2.92% Electronics Semiconductor Controls 3.23% Electrical Power Equipment 3.23% Electrical Power Equipment 3.23% Electronics Components 3.23% Electrical Power Equipment 3.23% Electronics Components 3.23% Electrical Power Equipment 3.23% Electronics Components 3.23% Electrical Power Equipment 3.23% Electronics Components 4.26% Electronics Components 5.27% Electronics Components 6.27% Electronics Components 6.27% Electronics Components 7.28% Electronics Components 8.29% Electronics Compone	Atkore Inc	USD	Electrical Components	3.68%
Sisco Systems Inc Sisco System	Belimo Holding AG	CHF	Comml & Res Bldg Equip & Sys	3.21%
aton Corp PLC USD Diversified Industrials 4.24% anfeng Lithium Group Co Ltd HKD Specialty Chemicals 2.18% fineon Technologies AG EUR Semiconductor Devices 2.89% ingspan Group PLC EUR Building Materials 3.67% grand SA EUR Comml & Res Bldg Equip & Sys 3.25% leier Tobler Group AG CHF Comml & Res Bldg Equip & Sys 2.59% lersen SA EUR Specialty Chemicals 3.17% licron Technology Inc USD Semiconductor Devices 3.64% lonolithic Power Systems Inc USD Semiconductor Devices 3.12% ible Industrier AB SEK Comml & Res Bldg Equip & Sys 1.65% IDEC CORP JPY Electronics Components 3.14% mron Corp JPY Factory Automation Equipment 2.61% wens Corning USD Building Materials 4.36% edeia Corp SA EUR Electric Transmission & Dist 2.90% bockwell Automation Inc USD Industrial Automatisation Controls 3.32% DOCKWOOL A/S Amsung SDI Co Ltd KRW Electronics Components 2.37% chneider Electric SE EUR Electrical Power Equipment 3.23% emens AG EUR Diversified Industrials 2.92% gnify NV EUR Comml & Res Bldg Equip & Sys 2.78% Electronics NV EUR Semiconductor Devices 2.97%	Carrier Global Corp	USD	Comml & Res Bldg Equip & Sys	3.80%
anfeng Lithium Group Co Ltd HKD Specialty Chemicals 2.18% fineon Technologies AG EUR Semiconductor Devices 2.89% ingspan Group PLC EUR Building Materials 3.67% grand SA EUR Comml & Res Bldg Equip & Sys 3.25% leier Tobler Group AG CHF Comml & Res Bldg Equip & Sys 2.59% lersen SA EUR Specialty Chemicals 3.17% licron Technology Inc USD Semiconductor Devices 3.64% lonolithic Power Systems Inc USD Semiconductor Devices 3.12% ible Industrier AB SEK Comml & Res Bldg Equip & Sys 1.65% IDEC CORP JPY Electronics Components 3.14% mron Corp JPY Factory Automation Equipment 2.61% wens Corning USD Building Materials 4.36% edeia Corp SA EUR Electric Transmission & Dist 2.90% bockwell Automation Inc USD Industrial Automatisation Controls 3.32% DCKWOOL A/S DKK Building Materials 3.29% amsung SDI Co Ltd KRW Electronics Components 3.23% chneider Electric SE EUR Electrical Power Equipment 3.23% emens AG EUR Diversified Industrials 2.92% gnify NV EUR Semiconductor Devices 2.97% EVER SEMICONDUCTOR DEVICES 2.97% EVER SEMICONDUCTOR DEVICES 2.97%	Cisco Systems Inc	USD	Communications Equipment	3.71%
Ingspan Group PLC EUR Building Materials 3.67% Ingspan Group AG EUR Comml & Res Bldg Equip & Sys 3.25% Ingspan Group AG EUR Specialty Chemicals 3.17% Ingspan Group AG EUR Electronics Components 3.12% Ingspan Group AG EUR Electronics Components 3.12% Ingspan Group AG EUR Electric Transmission AD Dist 2.90% Industrial Automation Inc USD Industrial Automatisation Controls 3.32% Ingspan Group AG EUR Electric Components 3.29% Ingspan Group AG EUR Electric Components 3.29% Industrial Automatisation Controls 3.29% Industrial Automation Controls 3.29% Industrial Automation Components 2.37% Industrial Flectric SE EUR Electrical Power Equipment 3.23% Industrial Security AG Europe Components 2.27% Industrial Res Bldg Equip & Sys 2.78% Indicroelectronics NV EUR Semiconductor Devices 2.97%	Eaton Corp PLC	USD	Diversified Industrials	4.24%
Building Materials 3.67% Egrand SA EUR Comml & Res Bldg Equip & Sys 3.25% Leier Tobler Group AG CHF Comml & Res Bldg Equip & Sys 2.59% Lersen SA EUR Specialty Chemicals 3.17% Licron Technology Inc USD Semiconductor Devices 3.64% Lonolithic Power Systems Inc USD Semiconductor Devices 3.12% Libe Industrier AB SEK Comml & Res Bldg Equip & Sys 1.65% LIDEC CORP JPY Electronics Components 3.14% IMPROVED Building Materials 4.36% Ledeia Corp SA EUR Electric Transmission & Dist 2.90% Lockwell Automation Inc USD Industrial Automatisation Controls 3.32% LOCKWOOL A/S DKK Building Materials 3.29% Lockmens AG EUR Electrical Power Equipment 3.23% Electrical Power Equipment 3.23% Electrical Power Equipment 3.23% Electrical Power Equipment 3.23% Electrical Power Equipment 3.29% Electronics NV EUR Semiconductor Devices 2.97%	Ganfeng Lithium Group Co Ltd	HKD	Specialty Chemicals	2.18%
EUR Comml & Res Bldg Equip & Sys 3.25% Ideier Tobler Group AG CHF Comml & Res Bldg Equip & Sys 2.59% Idersen SA EUR Specialty Chemicals 3.17% Idicron Technology Inc USD Semiconductor Devices 3.64% Idenolithic Power Systems Inc USD Semiconductor Devices 3.12% Idenolithic Power Systems Inc USD Semiconductor Devices 3.14% IDEC CORP JPY Electronics Components 3.14% IDEC CORP JPY Factory Automation Equipment 2.61% Idenology Systems Inc USD Building Materials 4.36% Idenology Systems Inc USD Industrial Automatisation Controls 3.32% IDEC CORP SA EUR Electric Transmission & Dist 2.90% IDEC CORP SA EUR Electric Transmission & Dist 3.29% IDEC CORP SOLUTION Incomponents 3.23% IDEC CORP SOLUTION Incomponents 3.23% IDEC CORP SOLUTION INCOMPONENT SOLUTION	Infineon Technologies AG	EUR	Semiconductor Devices	2.89%
leier Tobler Group AG CHF Comml & Res Bldg Equip & Sys 2.59% lersen SA EUR Specialty Chemicals 3.17% licron Technology Inc USD Semiconductor Devices 3.64% lonolithic Power Systems Inc USD Semiconductor Devices 3.12% ible Industrier AB SEK Comml & Res Bldg Equip & Sys 1.65% IDEC CORP JPY Electronics Components 3.14% mron Corp JPY Factory Automation Equipment 2.61% wens Corning USD Building Materials 4.36% edeia Corp SA EUR Electric Transmission & Dist 2.90% cockwell Automation Inc USD Industrial Automatisation Controls 3.32% COCKWOOL A/S DKK Building Materials 3.29% amsung SDI Co Ltd KRW Electronics Components 2.37% chneider Electric SE EUR Electrical Power Equipment 3.23% emens AG EUR Diversified Industrials 2.92% gnify NV EUR Semiconductor Devices 2.97% Indicroelectronics NV EUR Semiconductor Devices 2.97%	Kingspan Group PLC	EUR	Building Materials	3.67%
lersen SA EUR Specialty Chemicals 3.17% licron Technology Inc USD Semiconductor Devices 3.64% lonolithic Power Systems Inc USD Semiconductor Devices 3.12% libe Industrier AB SEK Comml & Res Bldg Equip & Sys 1.65% IDEC CORP JPY Electronics Components 3.14% mron Corp JPY Factory Automation Equipment 2.61% wens Corning USD Building Materials 4.36% edeia Corp SA EUR Electric Transmission & Dist 2.90% bockwell Automation Inc USD Industrial Automatisation Controls 3.32% DCKWOOL A/S DKK Building Materials 3.29% emsung SDI Co Ltd KRW Electronics Components 2.37% chneider Electric SE EUR Electrical Power Equipment 3.23% emens AG EUR Diversified Industrials 2.92% gnify NV EUR Comml & Res Bldg Equip & Sys 2.78% ITMicroelectronics NV EUR Semiconductor Devices 2.97%	Legrand SA	EUR	Comml & Res Bldg Equip & Sys	3.25%
Incron Technology Inc USD Semiconductor Devices 3.64% Ionolithic Power Systems Inc USD Semiconductor Devices 3.12% Idea Industrier AB SEK Comml & Res Bldg Equip & Sys 1.65% IDEC CORP JPY Electronics Components 3.14% Incron Corp JPY Factory Automation Equipment 2.61% Industrials Edeta Corp SA EUR Electric Transmission & Dist 2.90% Industrial Automation Inc USD Industrial Automatisation Controls 3.32% Incron Corp DKK Building Materials 3.29% Industrial Automatisation Controls 3.32% Incrone SDI Co Ltd KRW Electronics Components 2.37% Electrical Power Equipment 3.23% Emens AG EUR Diversified Industrials 2.92% Indicroelectronics NV EUR Semiconductor Devices 3.64% 3.12% 3.12% 3.14% Indicroelectronics AS Semiconductor Devices 3.16% 3.12% 3.14% Indicroelectronics AS Indicroelectronics AS Indicroelectronics AS Semiconductor Devices 3.64% 3.12% 3.12% 3.14% 3.14% Indicroelectronics AS Indicroel	Meier Tobler Group AG	CHF	Comml & Res Bldg Equip & Sys	2.59%
Monolithic Power Systems Inc USD Semiconductor Devices 3.12% SEK Comml & Res Bldg Equip & Sys 1.65% IDEC CORP JPY Electronics Components 3.14% mron Corp JPY Factory Automation Equipment 2.61% wens Corning USD Building Materials 4.36% edeia Corp SA EUR Electric Transmission & Dist 2.90% cockwell Automation Inc USD Industrial Automatisation Controls 3.32% DCKWOOL A/S DKK Building Materials 3.29% chneider Electric SE EUR Electronics Components 2.37% chneider Electric SE EUR Electrical Power Equipment 3.23% genify NV EUR Comml & Res Bldg Equip & Sys 2.78% Indicroelectronics NV EUR Semiconductor Devices 2.97%	Mersen SA	EUR	Specialty Chemicals	3.17%
ibe Industrier AB SEK Comml & Res Bldg Equip & Sys 1.65% IDEC CORP JPY Electronics Components 3.14% mron Corp JPY Factory Automation Equipment 2.61% wens Corning USD Building Materials 4.36% edeia Corp SA EUR Electric Transmission & Dist 2.90% ockwell Automation Inc USD Industrial Automatisation Controls 3.32% OCKWOOL A/S DKK Building Materials 3.29% emsung SDI Co Ltd KRW Electronics Components 2.37% chneider Electric SE EUR Electrical Power Equipment 3.23% emens AG EUR Diversified Industrials 2.92% gnify NV EUR Comml & Res Bldg Equip & Sys 2.78% Imicroelectronics NV EUR Semiconductor Devices 2.97%	Micron Technology Inc	USD	Semiconductor Devices	3.64%
IDEC CORP JPY Electronics Components 3.14% mron Corp JPY Factory Automation Equipment 2.61% wens Corning USD Building Materials 4.36% edeia Corp SA EUR Electric Transmission & Dist 2.90% ockwell Automation Inc USD Industrial Automatisation Controls 3.32% OCKWOOL A/S DKK Building Materials 3.29% emsung SDI Co Ltd KRW Electronics Components 2.37% chneider Electric SE EUR Electrical Power Equipment 3.23% emens AG EUR Diversified Industrials 2.92% gnify NV EUR Comml & Res Bldg Equip & Sys 2.78% IMicroelectronics NV EUR Semiconductor Devices 2.97%	Monolithic Power Systems Inc	USD	Semiconductor Devices	3.12%
mron Corp JPY Factory Automation Equipment 2.61% wens Corning USD Building Materials 4.36% edeia Corp SA EUR Electric Transmission & Dist 2.90% ockwell Automation Inc USD Industrial Automatisation Controls 3.32% OCKWOOL A/S DKK Building Materials 3.29% amsung SDI Co Ltd KRW Electronics Components 2.37% chneider Electric SE EUR Electrical Power Equipment 3.23% emens AG EUR Diversified Industrials 2.92% gnify NV EUR Comml & Res Bldg Equip & Sys 2.78% IMicroelectronics NV EUR Semiconductor Devices 2.97%	Nibe Industrier AB	SEK	Comml & Res Bldg Equip & Sys	1.65%
wens Corning USD Building Materials 4.36% Edeia Corp SA EUR Electric Transmission & Dist 2.90% Dockwell Automation Inc USD Industrial Automatisation Controls 3.32% DCKWOOL A/S DKK Building Materials 3.29% Electronics Components 2.37% Chneider Electric SE EUR Electrical Power Equipment 3.23% emens AG EUR Diversified Industrials 2.92% gnify NV EUR Comml & Res Bldg Equip & Sys 2.78% Imicroelectronics NV EUR Semiconductor Devices 2.97%	NIDEC CORP	JPY	Electronics Components	3.14%
EUR Electric Transmission & Dist 2.90% ockwell Automation Inc USD Industrial Automatisation Controls 3.32% OCKWOOL A/S DKK Building Materials 3.29% amsung SDI Co Ltd KRW Electronics Components 2.37% chneider Electric SE EUR Electrical Power Equipment 3.23% emens AG EUR Diversified Industrials 2.92% gnify NV EUR Comml & Res Bldg Equip & Sys 2.78% IMicroelectronics NV EUR Semiconductor Devices 2.97%	Omron Corp	JPY	Factory Automation Equipment	2.61%
DCKWOOL A/S DKK Building Materials 3.29% Amsung SDI Co Ltd KRW Electronics Components Chneider Electric SE EUR Electrical Power Equipment 3.23% Emens AG EUR Diversified Industrials 2.92% gnify NV EUR Comml & Res Bldg Equip & Sys 2.97% EUR Semiconductor Devices 2.97%	Owens Corning	USD	Building Materials	4.36%
DKK Building Materials 3.29% amsung SDI Co Ltd KRW Electronics Components 2.37% chneider Electric SE EUR Electrical Power Equipment 3.23% emens AG EUR Diversified Industrials 2.92% gnify NV EUR Comml & Res Bldg Equip & Sys 2.78% TMicroelectronics NV EUR Semiconductor Devices 2.97%	Redeia Corp SA	EUR	Electric Transmission & Dist	2.90%
emsung SDI Co Ltd KRW Electronics Components 2.37% Chneider Electric SE EUR Electrical Power Equipment 3.23% emens AG EUR Diversified Industrials 2.92% gnify NV EUR Comml & Res Bldg Equip & Sys 2.78% I'Microelectronics NV EUR Semiconductor Devices 2.97%	Rockwell Automation Inc	USD	Industrial Automatisation Controls	3.32%
chneider Electric SE EUR Electrical Power Equipment 3.23% emens AG EUR Diversified Industrials 2.92% gnify NV EUR Comml & Res Bldg Equip & Sys 2.78% IMicroelectronics NV EUR Semiconductor Devices 2.97%	ROCKWOOL A/S	DKK	Building Materials	3.29%
emens AG EUR Diversified Industrials 2.92% gnify NV EUR Comml & Res Bldg Equip & Sys 2.78% IMicroelectronics NV EUR Semiconductor Devices 2.97%	Samsung SDI Co Ltd	KRW	Electronics Components	2.37%
gnify NV EUR Comml & Res Bldg Equip & Sys 2.78% TMicroelectronics NV EUR Semiconductor Devices 2.97%	Schneider Electric SE	EUR	Electrical Power Equipment	3.23%
TMicroelectronics NV EUR Semiconductor Devices 2.97%	Siemens AG	EUR	Diversified Industrials	2.92%
	Signify NV	EUR	Comml & Res Bldg Equip & Sys	2.78%
elefonaktiebolaget LM Ericsso SEK Communications Equipment 3.12%	STMicroelectronics NV	EUR	Semiconductor Devices	2.97%
	Telefonaktiebolaget LM Ericsso	SEK	Communications Equipment	3.12%
okyo Electron Ltd JPY Semiconductor Mfg 3.90%	Tokyo Electron Ltd	JPY	Semiconductor Mfg	3.90%

Disclaime

This document is produced solely for information purposes. All information and data in this document comes from sources which Zürcher Kantonalbank considers to be reliable at the time the document was prepared. All calculations and statements were produced with the greatest care. However, no responsibility can be accepted for their correctness, accuracy, completeness and appropriateness – whether expressed or implied. This document does not constitute an offer to buy or sell any security; nor does it contain the basis for a contract or any other kind of obligation.

All investments, for example in bonds, equities, options and derivatives, involve risk. No investment decision with respect to any security should be taken on the basis of this document. Zürcher Kantonalbank shall not be responsible for any consequences, in particular losses, which arise or may arise as a result of the use of or failure to use the views and conclusions contained in this document. Past performance and investment prices are no guide to the future development of the investment. Zürcher Kantonalbank makes no warranty that the implied or specified performance will be achieved.

Sale or offering of structured products may be subject to country-specific selling restrictions, which must imperatively be followed. For the above-mentioned structured products and the present document the following restrictions apply: U.K., Guernsey, EEA-member states, USA and U.S. persons. In particular must this publication and the information contained within not be distributed and / or redistributed, used or relied upon, by any person (whether individual or entity) who may be a US person under Regulation S under the US Securities Act of 1933. US persons include any US resident; any corporation, company, partnership or other entity organized under any law of the United States; and other categories set out in Regulation S. Investors are reminded, that telephone conversations with trading or sales units of the Zürcher Kantonalbank are recorded. Investors, who have telephone conversations with these units consent tacitly to the recording.